





CEMEX **EMEA Campaign to Prevent "Slips Trips & Falls"**2022



Dear Managers,

From July to November we will implement an interactive 'Slips, Trips & Falls' prevention campaign.

The intention is to focus actions on four topics associated with significant slip, trip and falls risks:

July / August: Stairs and Floors
 September: Housekeeping Outside
 October: Housekeeping Inside

■ November: Lighting

Involvement of teams will be promoted using 'hazard spotting' activities.

In parallel, during that period, posters will be provided to alert employees to the importance of safe behaviours to minimise risk.

While improving our sites, this is also an opportunity to standardise the appearance of sites (good practices will be shared).

Thanks for your collaboration.









Focus on...
Outside
Housekeeping





CEMEX "Slips Trips & Falls" Campaign Outside Housekeeping | September 2022



Remember: Housekeeping is not a minor issue

- We know our teams work hard and are passionate about what they do
- However, poor housekeeping can let a site down it gives the impression of a lack of care and attention and a poor culture
- Visitors could question the commitment of the team
- Poor housekeeping can also impact morale and our sense of pride
- And not only that poor housekeeping has serious health & safety implications! It creates risks and could cause accidents.







CEMEX

"Slips Trips & Falls" Campaign

Outside Housekeeping | September 2022



This month, we are asking teams to:

- Complete "hazard spotting" activities on each site associated with outside housekeeping to identify any issues & create a NMHA for each
 - ☐ Walk the regular routes what hazards do you spot?
 - ☐ Check well-identified paths and passages
 - Make preparations for adverse weather later in the year, providing necessary equipment and grit salt for snow and ice
 - ☐ Produce before and after posters to highlight improvements
- Identify areas where there is regular spillage or poor housekeeping, consider how it can be prevented at source
- Ask the team to check their safety boots are in good condition, with good grip, and can be laced to the top to provide ankle protection
- Going further with 5S methodology
- Remind the team that housekeeping issues are not minor, and should be reported as a NMHA if applicable
- ☐ Ensure site inspection schemes include formal housekeeping checks (exterior and interior) at least quarterly







CEMEX

"Slips Trips & Falls" Campaign

Outside Housekeeping | September 2022



Going deeper... remember 5S!

- Are you using 5S methodology on your site?
- 5S results in a workplace that is clean, uncluttered, safe, and well organised, to help reduce waste and optimise productivity
- Work through the below steps with your team:
 - Sort Eliminate whatever is not needed by separating needed tools, parts, and instructions from unneeded materials.
 - Set in order Organise whatever remains by neatly arranging and identifying parts and tools for ease of use.
 - ☐ Shine Clean the work area by conducting a clean-up campaign.
 - ☐ Standardise Schedule regular cleaning and maintenance by conducting the first three S daily.
 - ☐ Sustain Make 5S a way of life by forming the habit of always following the first four S's.









CEMEX "Slips Trips & Falls" Campaign - Housekeeping Examples from the EMEA Region






CEMEX "Slips Trips & Falls" Campaign - Housekeeping **Posters**



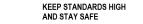








Add Images Here
























Remember – the higher standards we set, the more we achieve!





